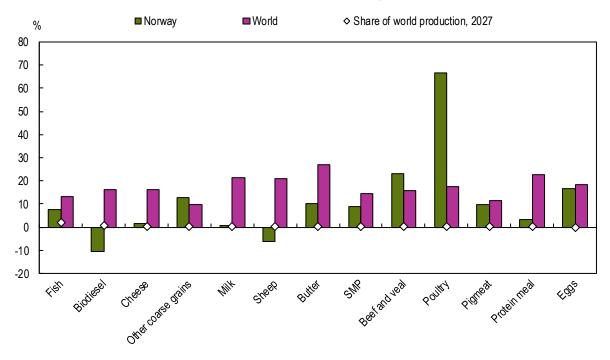
# Medium-term prospects for major agricultural commodities 2018-2027 Norway

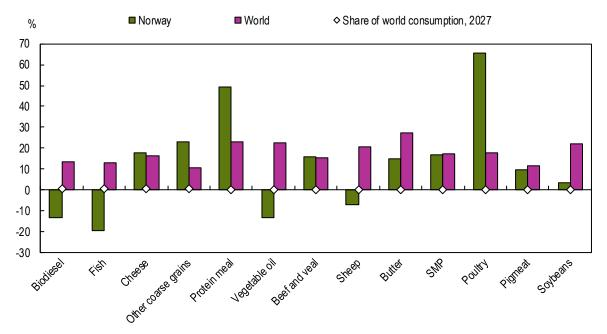
## Production

Production: Percentage change 2027 compared to 2015-17 average

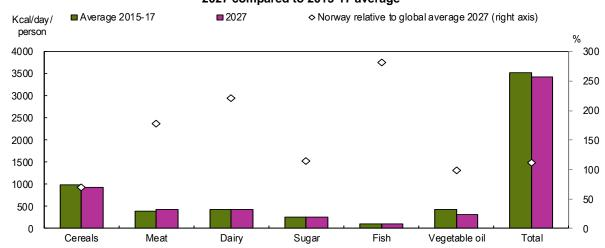


## Consumption

#### Consumption: Percentage change 2027 compared to 2015-17 average



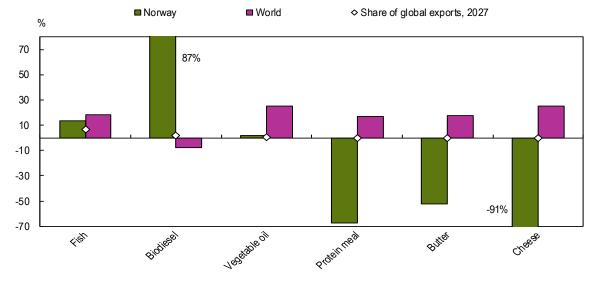
### Caloric and protein intake



#### Projections of caloric intake per capita by commodity, 2027 compared to 2015-17 average

Trade

Exports: Percentage change 2027 compared to 2015-17 average



Imports: Percentage change 2027 compared to 2015-17 average

